









THE CUBE

ALLURING & MODERN

The stylish Cube 3 sided electric fireplace is truly innovative! The stunning flame presentation and unique media options can now be viewed from almost any angle through 3 sides of glass viewing

The Cube features two flame sets, ambient canopy lighting in 13 colors to illuminate the decorative media like never before and our exclusive FIRE & ICE® flame presentation that allows users to choose from blue, rose, violet, yellow or orange colored

flames with just a click of the remote control

Customize the appearance of the Cube further by utilizing the included 10 piece log set, charcoal grey real fireglass media and two bags of vermiculite, in black and white. Further media options available for additional purchase.

With three distinct styles to choose from the Cube is perfect for any space, inside or out including bathrooms and kitchens.

IDEAL APPLICATIONS

- Residential spaces
- Patios
- Outdoor spaces
- Commercial spaces
- Restaurants
- New construction or renovations

KEY FEATURES



FIRE & ICE® Flame Presentation. Three light strips allow for yellow, orange, blue, violet & rose colored flames



Perfect for zone heating approx. 400-500 sq ft. 5000 BTU



Heater & Fan Flame operates with or without heat



Illuminate decorative media like never before with ambient canopy lighting in 13 colors



Thermostat hard-wire ready Electrical hard-wire ready



6-1/4" deep comes with 10 piece log set, charcoal grey real fireglass media and two bags of vermiculite, in black and white.



The Cube is approved for Indoor and Outdoor use, but Speaker Base and Leg Base are NOT approved

TECHNICAL SPECS

Volts

Watts 1500 max

Heater Off 22 watts

BTU

5000

CUBE 2025WM WITH SPEAKER BASE

CUBE 2025WM WITH LEG BASE



CUBE 2025WM Speaker Base Dimensions *Height, Width, Depth: 17 3/4 x 19 5/8 x 11 3/4



Leg Base Dimensions *Height, Width, Depth: 7x 20 1/2 x 12 5/8



Leg Base is not approved for use outdoors.

120 Amps

Heater On 1500 watts high,

750 watts low

Rotor Motor 1 at 5 watts

INCLUDED ACCESSORIES

Each unit comes with a 10 piece log set, charcoal grey real fireglass media and two bags of vermiculite, in black and white, and a remote.



MEASUREMENTS

CUBE WITH SPEAKER BASE

43" x 19 5/8" x 11 3/4"

CUBE WITH LEG BASE

33 5/8" x 19 5/8" x 11 3/4"

LEG BASE

7" x 20 1/2" x 12 5/8"

Leg Base

Speaker Base



THE FREESTAND

STYLISH & VERSATILE

A distinctly European styled free standing electric fireplace from Sierra Flame by Amantii. Featuring a beveled glass viewing area that gives an almost 'see-thru' effect on three sides.

With no installation boundaries, no need for mounting brackets or building into a wall, this free stand model goes in any room you like. Virtually no assembly required - just simply plug in and enjoy!

KEY FEATURES



Heater & Fan



Stunning flame - from contemporary

Perfect for zone heating.

Approx 500 cg 4 5000 B Approx. 500 sq. ft. 5000 BTUs



Temperature maintenance control keep your space warm & cozy

INCLUDED ACCESSORIES

The Freestand come with an 11 piece log set and sable glass media, plus a remote.







IDEAL APPLICATIONS

- Perfect for the cabin
- Basements
- Living rooms • Den or office
- Bedrooms

Rotor Motor

TECHNICAL SPECS

Volts 120 12.5 Watts 1500 max 1500 watts high, Heater On 750 watts low Heater Off 22 watts

1 at 5 watts

5000

DARE TO IMAGINE THE MOST IMPRESSIVE CAST IRON WOOD STOVE

LYNWOOD W76

With it's refined look, the W76 completely redefines the true nature of wood heating. Environmentally friendly, this cast iron, non catalytic fireplace is EPA certified with an incredibly low particle emissions rate.

Behind it's large doors, the combustion chamber can contain an impressive amount of logs to heat up spaces and burn for hours, and this with the greatest respect for environmental standards.

IDEAL APPLICATIONS

- Perfect for the cabin
- Basements
- Living rooms
- Den or office • Bedrooms



KEY FEATURES

• EPA Certified

• Heats up 2000 ft²

• 78% maximum efficiency

• 13,784 to 57,674 BTU/hr

• Massive glass for fire viewing

• Log Size - 21"

• Construction: Cast Iron

• Weight: 500 lbs





LYNWOOD ELECTRIC: E50 & E70

- Real Cast Iron Construction.
- Rated for indoor applications only
- State of the art Fire and Ice flame set- with a simple click of the remote change the flame from traditional colors such as orange to contemporary colors such as rose, purple and violet and icy blue color. A spectrum of colors.
- Two Flame sets and canopy lighting in 13 color themes, creates the illusion of a real fire
- Flame effect can be used with or without heat
- On demand heat with two heat settings.
 Thermostat and Hardwire Ready
- Produces up to 5000 BTU of heat, enough to heat up 500 sq. ft
- Lower heat vent, allows the heat to flow directly to floor level
- Includes a multi-function remote
- Fan Noise: 43dB





	E50 NA	Freestanding Electric Fireplace Cast Iron Construction
	E70 NA	Freestanding Electric Fireplace Cast Iron Construction

Tech Specs

		E50	E70
Volts		120	120
Amps		12.5	12.5
Watts		1500	1500
11	HIGH	1500 Watts	1500 Watts
Heater	LOW	75 Watts	75 Watts
No Heater		19 Watts	19 Watts
	TYPE	LED	LED
Lamps	TOTAL	19 Watts	19 Watts
	WATTS		
Rotor Motor		1 at 5 watts	1 at 5 watts
Height, Width, Depth		28 1/4" x 23 1/8" x 17 1/2"	28 1/4" x 27 7/8" x 17 1/2"
Glass Size		13 1/8" x 16 3/8"	13 1/8" X 21 1/4"
Approx. Heating Area		400 sq ft	400 sq ft

Media Included

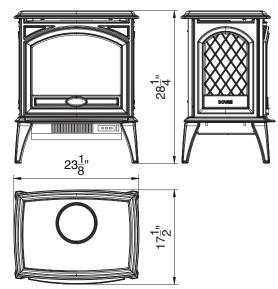
Provided media include: 10 piece realistic birch like logs, 2 colors of fireglass, two bags of vermiculite in black and white colors. *Additional media is available for purchase for this series

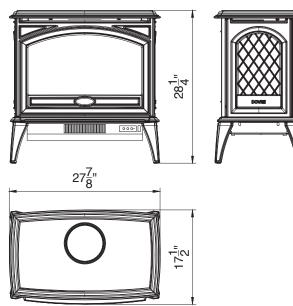


DESIGN-MEDIA-BIRCH-10PCE










E50 E70



AMSF-FREESTAND-US

May 2022

Distributed By:



Visit our online showrooms at:

www.amantii.com www.sierraflame.com

We reserve the right to update products, specifications and dimensions are subject to change. Please refer to the product manual to verify measurements and clearance requirements. All local building codes must be followed.