
FREESTANDING CATALOG

CATALOG ELECTRIC FIREPLACES ELECTRIC FIREPLACES ELECTRIC FIREPLACES



THE CUBE SMART

The stylish Cube 3 sided electric fireplace is truly innovative! The stunning flame presentation and unique media options can now be viewed from almost any angle through 3 sides of glass viewing area. The Cube features two flame sets, ambient canopy lighting in 13 colors to illuminate the decorative media like never before and our exclusive Flame Presentation a vibrant, multi-colored state of the art flame presentation – change from Yellow to Orange to Red with just a click of the remote.

Customize the appearance of the Cube further by utilizing the included 10 piece log set, charcoal grey real fireglass media and two bags of vermiculite, in black and white. Further media options available for additional purchase. With three distinct styles to choose from the Cube is perfect for any space, inside or out including bathrooms and kitchens.

KEY FEATURES

- 3 sided built in electric fireplace
- WiFi Compatible to connect and control the fireplace from your smartphone with the use of our app. Available on the Google Play Store and Apple App Store
- Three speed flame motor
- Heat Outdoor 5000 BTU
- No unsightly venting and grills seen. A true clean and vent free look
- Programmable timer & thermostat allows you
 to decide the temperature of the room. Set
 your fireplace to turn on before you arrive
 home or have it automatically turn on when the
 weather is cold.

- Touch pad for convenient control of the features and temperature display from the fireplace.
- Choose from combinations of yellow, orange and red colored flames
- Approved for indoor or outdoor applications*
- Choose from 11 colors of canopy and ember bed lighting to illuminate decorative media from below and above
- Two flame pattern styles standard and more traditional
- New patented thermostatic remote comes included

IDEAL APPLICATIONS:

- Residential spaces
- Patios
- Outdoor spaces
- Commercial spaces
- Restaurants

Volts

• New construction or renovations

TECHNICAL SPECIFICATIONS

 Amps
 13

 Watts
 1500 max

 Heater On
 1500 watts high,

 750 watts low

 Heater Off
 22 watts

120

Rotor Motor 1 at 5 watts
BTU 5000

MEASUREMENTS

CUBE WITH SPEAKER BASE

43" x 19 5/8" x 11 3/4"

CUBE WITH LEG BASE

33 5/8" x 19 5/8" x 11 3/4"

LEG BASE

7" x 20 1/2" x 12 5/8"



INCLUDED ACCESSORIES

Each unit comes with a 10 piece birch log set, clear and amber fireglass media and two bags of vermiculite, in black and white, and a remote.

CUBE 2025WM Speaker Base Dimensions *Height, Width, Depth: 17 3/4 x 19 5/8 x 11 3/4




Leg Base Dimensions *Height, Width, Depth: 7x 20 1/2 x 12 5/8



Leg Base is not approved for use outdoors.







THE FREESTAND

A distinctly European styled free standing electric fireplace from Sierra Flame by Amantii. Featuring a beveled glass viewing area that gives an almost 'see-thru' effect on three sides.

With no installation boundaries, no need for mounting brackets or building into a wall, this free stand model goes in any room you like. Virtually no assembly required - just simply plug in and enjoy!

KEY FEATURES

- 3 Sided panoramic design helps you appreciate Choose from combinations of red, yellow and the flame in a better view orange flame colors
- WiFi Compatible to connect and control the fireplace from your smartphone with the use of our app.
- Available on the Google Play Store and Apple App Store
- Three Flame Speeds
- New multi programmable remote comes included
- Programmable timer & thermostat allows you to decide the temperature of the room. Set your fireplace to turn on before you arrive home or have it automatically turn on when the weather is cold

IDEAL APPLICATIONS:

- Perfect for the cabin
- Basements
- Living rooms
- Den or officeBedrooms

orange flame colorsTouch pad for convenient control of features and

- temperature display of the fireplace
 Choose from 11 colors of canopy and ember bed lighting to illuminate decorative media from
- Produces up to 5000 BTU of heat, enough to heat up 500 sq ft of space

below and above

TECHNICAL SPECIFICATIONS

 Volts
 120

 Amps
 12.5

 Watts
 1500 max

 Heater On
 1500 watts high,

750 watts low 22 watts

Rotor Motor 1 at 5 watts BTU 5000



Heater Off







ORANGE FLAME

YELLOW FLAME

RED FLAME

INCLUDED ACCESSORIES

Each unit comes with an 8 piece oak log set and sable fireglass media and a remote.



*Manufacturer guidelines regarding outdoor installation must be followed. Please refer to the owner's manual for additional information





E70

CAST IRON FREESTAND: E50 & E70

KEY FEATURES

- Real Cast Iron Construction.
- Rated for indoor applications only
- State of the art flame presentation: Vibrant, multi-colored state of the art flame presentation change from Yellow to Orange to Red with just a click of the remote.
- WiFi App For complete control from any room. Set the fireplace to turn on before arriving home, or have it turn on automatically when the weather is cold. Customization possibilities are endless.
- Two Flame sets and canopy lighting in 13 color themes, creates the illusion of a real fire
- Flame effect can be used with or without heat
- On demand heat with two heat settings. Thermostat and Hardwire Ready
- Produces up to 5000 BTU of heat, enough to heat up 500 sq. ft
- Lower heat vent, allows the heat to flow directly to floor level
- Includes a multi-function remote
- Fan Noise: 43dB

TECHNICAL SPECIFICATIONS

Volts	120	120
Amps	12.5	12.5
Watts	1500	1500
Heater	1500 Watts high	1500 Watts h
	75 Watts low	75 Watts low
No Heater	19 Watts	19 Watts
Lamps	LED	LED
	19 Watts	19 Watts
Rotor Motor	1 at 5 watts	1 at 5 watts
Approx. Heating Area	400 sq ft	400 sq ft

E50









ORANGE FLAME

YELLOW FLAME

RED FLAME

INCLUDED ACCESSORIES

Each unit comes with a 10 piece log set, charcoal grey real fireglass media and two bags of vermiculite, in black and white, and a remote.



Manufacturer guidelines regarding outdoor installation must be followed. Please refer to the owner's manual for additional information







LYNWOOD W76

With its elegantly refined aesthetics, the W76 not only enhances the visual appeal of wood heating but also revolutionizes the essence of the experience. Crafted from environmentally conscious materials, this cast-iron, non-catalytic fireplace has earned EPA certification, boasting an exceptionally low particle emissions rate.

Behind its expansive doors lies a combustion chamber designed to accommodate a remarkable quantity of logs, ensuring prolonged hours of warmth while adhering to the highest environmental standards. The W76 is a testament to the harmonious blend of aesthetic sophistication and eco-friendly functionality, offering a heating solution that is as visually appealing as it is environmentally responsible.

KEY FEATURES

- EPA Certified
- 78% maximum efficiency
- Massive glass for fire viewing
- Construction: Cast Iron
- Heats up 2000 ft²
- 13,784 to 57,674 BTU/hr
- Log Size 21"
- Weight: 500 lbs

REQUIRED ACCESSORIES

Mandatory to complete the unit: Reduce Clearance Heat Shield

IDEAL APPLICATIONS

- Perfect for the cabin
- Basements
- Living rooms
- Den or office
- Bedrooms

SPECS:

Emission Rate (G/Hr) 1.35 Heat Output (btu/hr) 13,741 – 44,772 Actual Measured Efficiency(CSA B415.1) 70.2 Certification EPA 2020

Type Non Catalytic

Maximal wood load (kg) 10.5

Maximal wood load (lbs) 23.14

Maximal log size 21 inches

Combustion chamber size (dm³) 44.4

Combustion chamber size (cu ft) 1.57

Total Weight (kg) 217

Total Weight (lbs) 478.4





TRADITIONAL SERIES | FIREPLACE & INSERT ELECTRIC FIREPLACES

FIRE GLASS

Our decorative fire glass media is a beautiful addition to your fireplace. Turn your fireplace into a expressive work of art by simply adding our decorative fire glass media. Our fire glass adds a distinctly modern feel to your gas fireplace - mix colors and textures for a unique appearance.

Our decorative fire glass is tempered and will not melt or degrade, some discoloration is normal on glass that is placed directly on the flame. Always wear protective gloves when handling fire glass media.

One 5lb container of media will cover 1 square foot.

AMSF-GLASS-06 AMSF-GLASS-01 AMSF-GLASS-02 AMSF-GLASS-03 AMSF-GLASS-04 AMSF-GLASS-05 AMSF-GLASS-07 AMSF-GLASS-08 AMSF-GLASS-09 AMSF-GLASS-10 AMSF-GLASS-12 AMSF-GLASS-11 FI-105-DIAMOND AMSF-GLASS-13 AMSF-GLASS-14 AMSF-GLASS-15 AMSF-GLASS-16

CLEAR

FI-107-DIAMOND

FI-109 DIAMOND





with the Amantii Smart Fireplace. The Smart models use the latest cutting edge technology and innovation to provide instant heat, realistic flame and adaptive lighting. Fire and Ice Flame and Tray Kits are available for purchase.

Images are not to scale, please visit your local dealer to view the actual accessories.

Variations in the color and shade are inherent in all printing processes, the actual colors may vary slightly from those shown.

Note: Log sets and Designer Media Kits will fit in all sizes of the following models - Panorama DEEP, TRU VIEW XL and CUBE ONLY.

(Depending on the size of the fireplace model, some logs may not be

DESIGNER MEDIA KITS

Add incredible value with designer media kits including deluxe log sets, glass and stone media and decorative embers.

DESIGN-MEDIA-BIRCH-10PCE



DESIGN-MEDIA-OAK-10PCE



DESIGN-MEDIA-NATURAL-8PCE



DESIGN-MEDIA-14PCE







DESIGN-MEDIA-BIRCH-15PCE






DESIGN-MEDIA-15PCE



DESIGN-MEDIA-6PCE









DESIGN-MEDIA-SPLIT-LOG-16PCE







DESIGN-MEDIA-BIRCH-12PCE



For XT & XT Bespoke models only

The NEW Design Media Birch 12 piece log set expands the Design Media Birch 15 piece log set, if required, and is available for purchase.

DESIGN-MEDIA-OAK-14PCE-XS





DESIGN-MEDIA-OAK-12PCE-LG



11

10



AMSF-FREESTAND-US

DEC 2023

Distributed By:

Product updates, specifications and dimensions are subject to change. Please refer to the product manual to verify measurements and clearance requirements. All local building codes must be followed.



Visit our online showrooms at:

www.amantii.com www.sierraflame.com